Medium Pressure

# 3/8" up to 1"





### **Technical Description**

The NS series is unique among non spill types in having a recess on the female side to help locate the male during connection, making the process easy even in "blind" conditions. Minimal fluid loss during disconnection. NS couplings have minimal pressure drop and minimal inclusion of air or dust during connection.

## Advantages

Push to connect system: Push on the male tip to connect. Flush-faced poppet valve for reduced spillage during connection/disconnection. The seal is crimped to prevent seal washout at high flow rates.

Solid steel barstock construction: induction-hardened for a quality coupling with maximum resistance to damage from hydraulic and mechanical shock and brinelling. A safety sleeve lock prevents accidental disconnection. Sleeve is rotated to the stop to engage the lock.

### **Applications**

- Maintenance of highvoltage power transmission
- Construction, railway maintenance and mining industry
- Inplant use where oil spillage can create a hazard
- Overhead bucket hoists

### **Working Temperature**

-40°C up to +110°C (NBR) depending on the medium. Special seals are available on request (see page 6).

#### **Working Pressure**

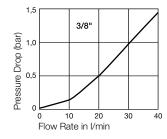
<b>Body Size</b>	Max. Operating Pessure connected							
3/8"	175 bar							
1/2"	175 bar							
3/4"	175 bar							
1"	175 bar							

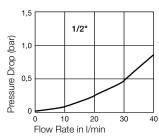
#### Leckage and Air Inclusion

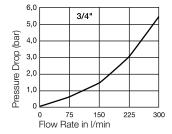
Body Size	Spillage max. per disconnection	Air inclusion max. per disconnection
3/8"	0,020 ml	0,010 ml
1/2"	0,070 ml	0,020 ml
3/4"	0,150 ml	0,050 ml
1"	0,220 ml	0,070 ml

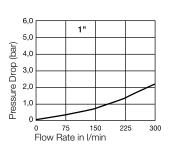
Material Coupling	Standard
Coupling Body	Steel
Sleeve	Steel
Back-up Ring	PTFE
Valve	Steel
Springs	Steel
Locking Balls	Stainless Steel
Seals	NBR
Material Plug	Standard
Plug Body	Steel
Valve	Steel
Springs	Steel
Seals	NBR
Valve Holder	Aluminium

# Flow Capacity with Oil with Viscosity of 43cSt at 38°C as per ISO 7241/2-2000









#### **Couplings NS-Series** Body Connection Thread D Version Weight Part Number Hex L L1 Size Α mm mm mm gr. 3/8" **BSPP** 1 1/16" NS-371-6FB 3/8" 53,3 28,7 Steel 164 3/8" 3/8" - 18 NPSF 28,7 1 1/16" 53,3 Steel 174 NS-371-6FP 1/2" Steel 373 1/2" **BSPP** 1 1/4" 75,4 39,2 NS-501-8FB HEX 1/2" 1/2" - 14 **NPSF** 1 1/4" 73,2 39,2 Steel 389 NS-501-8FP 3/4" 3/4" **BSPP** 1 9/16" 85,3 49,8 Steel 711 NS-751-12FB 3/4" 3/4" - 14 **NPSF** 1 9/16" 49,8 694 NS-751-12FP 81 Steel 1" 1" **BSPP** 1 3/4" 96,8 NS-1001-16FB 57,2 Steel 775 1" 1" - 11 1/2 **NPSF** 1 3/4" 94 57,2 1065 NS-1001-16FP Steel Female Thread\*

Plugs NS-Series										
	Body Size	Connection A	Thread	Hex	L mm	L1 mm	D mm	Version	Weight gr.	Part Number
	3/8"	3/8"	BSPP	15/16"	31,8	45,2	27,4	Steel	70	NS-372-6FB
HEX、	3/8"	3/8" - 18	NPSF	15/16"	29,7	43,2	27,4	Steel	73	NS-372-6FP
	1/2"	1/2"	BSPP	1 1/16"	21,1	49,5	31,2	Steel	106	NS-502-8FB
	1/2"	1/2" - 14	NPSF	1 1/16"	17,5	46	31,2	Steel	96	NS-502-8FP
	3/4"	3/4"	BSPP	1 3/8"	34	62,7	40,4	Steel	233	NS-752-12FB
	3/4"	3/4" - 14	NPSF	1 3/8"	28,4	57,2	40,4	Steel	237	NS-752-12FP
L	1"	1"	BSPP	1 5/8"	42,7	70,6	47,8	Steel	355	NS-1002-16FB
Female Thread*	1"	1" - 11 1/2	NPSF	1 5/8"	39,1	67,1	47,8	Steel	326	NS-1002-16FP
i cinale Tilleau										

<sup>\*</sup>NPSF threads in this series are straight (cylindrical) instead of trapered. These threads are primalrily intended for assembly with full length NPTF external taper threads.

Dust Protection NS-Series							
	Body Size	Version	Material	Part Number			
	3/8"	for coupling and plug	Thermoplastic	NR-37			
	1/2"	for coupling and plug	Thermoplastic	NR-50			
	3/4"	for coupling and plug	Thermoplastic	NR-75			
	1"	for coupling and plug	Thermoplastic	NR-100			